

4-H & Open HORSE SHOWS

Saginaw Fairgrounds -11350 Peet Rd; Chesaning, MI 48616



PLEASURE

- 1. Showmanship 20 & up
- 2. Showmanship 16-19
- 3. Showmanship 13-15
- 4. Showmanship 8-12
- 5. Showmanship Walk-Trot Cloverbud **** Short warm up****
 - 6. English Equitation 20 & up
 - 7. English Equitation 16-19
 - 8. English Equitation 13-15
 - 9. English Equitation 8-12
 - 10. English Pleasure 20 & up
 - 11. English Pleasure 16-19
 - 12. English Pleasure 13-15
 - 13. English Pleasure 8-12
 - #14. OPEN Schoolin'Class-WT
 - *15. OPEN Pattern (each show is different)
 - *5-20-23/Ranch Riding, 6-25-23/Eng-Western Riding, 7-8-23/4-H Reining pattern #2
 - ^16. Walk-Trot Equitation 7-19 E/W
 - 17. Western Equitation 20 & up
 - 18. Western Equitation 16-19
 - 19. Western Equitation 13-15
 - 20. Western Equitation 8-12
 - ^21. Walk-Trot Pleasure 7-19 E/W
 - 22. Western Pleasure 20 & up
 - 23. Western Pleasure 16-19
 - 24. Western Pleasure 13-15
 - 25. Western Pleasure 8-12
 - ~26. OPEN Bareback
- 🍀 Cloverbud Walk

TRAIL -Judged in separate ring/open 11:00-2:00

Ages 7 & under MUST enter CLOVERBUD Division

use <u>CLOVERBUD</u> back tag - Prize but NO Placings Age 5 & under Enter only showmanship & Cloverbud classes

Horse <u>must</u> be led by a qualified person ANYTIME child is handling a horse or is mounted. Use a halter and lead with the bridle.

led or have 1-on-1 spotter/side walker. IF Not being led, Walk only.

If not on lead, must have Qualified spotter. Prize but no placing.

Will allow riders over 7 if they're not ready for walk-trot

......

DO NOT COMPROMISE SAFETY choosing classes for your Cloverbud

Age 7 Can enter Walk-Trot or Cloverbud classes, but not both.

Cloverbud Classes 🍀 NO placings but will get a prize

Age 6 Can enter only showmanship & Cloverbud classes. Option to be

- 27. Trail 20 & up
- 28. Trail 16-19
- 29. Trail 13-15
- 30. Trail 8-12
- ^31. Walk-Trot Trail 7-19
- #32. OPEN TRAIL-IN-HAND

Show dates: All shows starting at 9:00 am

May 20th -Hosted by Ready Riders/Info Danielle 989-529-3686 *Judge-Keith Carey

June 25th -Hosted by Reins on the Road/ Info Melisa 989-245-3819 * Judge- Laura Parsons

July 8th –Hosted by the 4H Leaders / Info: Melisa 989-245-3819 *Judge -Stacie Rulison

- ** HIGH POINT AWARDS each Pleasure & Gymkhana division **
- One Horse/One Rider Combo for points
 - PLEASE Keep Fairgrounds Clean of manure & trash
- NO alcoholic beverages allowed on site
- All 4-H Rules apply, Sportsmanship per 4-H Code of Conduct is expected and enforced
- Show attire required. Animals must be properly fitted & groomed, according to breed standards to participate.
- Age as of January 1st, 2023
- Negative Coggins required
- HELMETS required Approved & properly fitted for English, Cloverbuds, Walk-Trot, Bareback, & Gymkhana riders
- For the safety of our children, NO DOGS & NO STALLIONS
- Show committee has the right to change or combine classes

◆ CLOVERBUDS = Ages 7 & under [♣] see box below [♣]

- <u>AWALK-TROT division</u> Beginners ages 7-19 English or Western
 *Can ride only in Walk-Trot division classes including Gymkhana
- <u>OPEN</u> classes (14,15,26 & 32) Do NOT count for High Point Ages 9 & up. NO Walk Trot division riders.
- #14 OPEN

For novice horses, novice riders, etc. --NO Walk-Trot Division riders Approved Helmet required for 19 & under

- *15 OPEN
- ~26 OPEN BAREBACK Walk/Trot/Canter -Helmets required 19 & under
- #32 OPEN TRAIL-in-HAND -- Horse is not to show in any other trail.
 For minis, ponies, young horses ,etc

\$5.00 per class or \$40.00 for the day *for 1 horse and rider combo/class

*Each additional horse in any given class has to pay \$5.00 for that class

GYMKHANA

Cloverbud Speed & Action 🏶 ^33. Speed & Action W/T 34. Speed & Action 20 & up 35. Speed & Action 16-19 36. Speed & Action 13-15 37. Speed & Action 8-12 38. Keyhole 20 & up 39. Keyhole 16-19 40. Keyhole 13-15 41. Keyhole 8-12 ^42. Pole Bending W/T 43. Pole Bending 20 & up 44. Pole Bending 16-19 45. Pole Bending 13-15 46. Pole Bending 8-12 ^47. Stake Race W/T 48. Stake Race 20 & up 49. Stake Race 16-19 50. Stake Race 13-15 51. Stake Race 8-12 ^52. Cloverleaf W/T 53. Cloverleaf 20 & up 54. Cloverleaf 16-19 55. Cloverleaf 13-15 56. Cloverleaf 8-12 57. Flag Race 20 & up 58. Flag Race 16-19 59. Flag Race 13-15

60. Flag Race 8-12

\$

Stalls- \$20, \$10 refund if cleaned—NO showing from trailer **Camping-** RSVP at scfcamping.ludus.com

\$

This show is protected under PA351, the MI Equine Activity Liability Act. Saginaw Co. 4-H, their clubs, Judge & show site owners are not responsible for injury, damage or loss on show site. MSU is an affirmative-action, equal-opportunity employer. Michigan state University Extension programs and materials are open to all without regard to race, color, national origin, gender, gender identity, religion, age, height, weight, disability, political beliefs, sexual orientation, marital status, family status or veteran status.



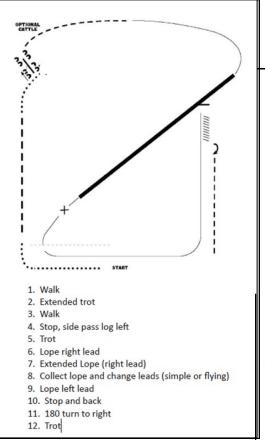
PATTERNS

ही ेही ेही ेही ेही देखें हे

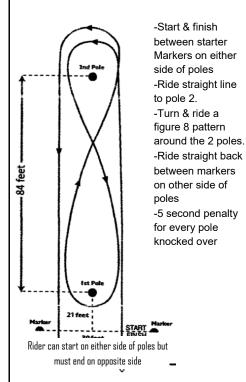
July 8th

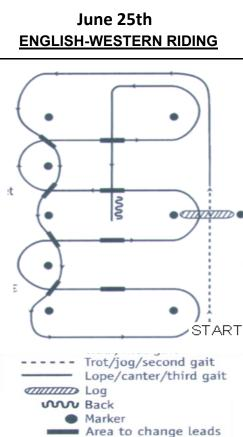
4-H REINING PATTERN #2

May 20th RANCH RIDING - AQHA Pattern 10



STAKE RACE





Green pattern -flying lead changes preferred simple lead changes acceptable



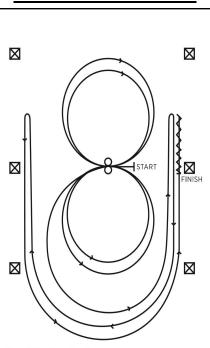


Figure 19. Reining pattern 2. REINING PATTERN 2

Exhibitors may walk or trot their horses to the center of the arena. Horses must walk or stop before starting the pattern. Begin at the center of the arena facing the left wall or fence. (See fig. 19 for a diagram of reining pattern 2.)

1. Complete one spin to the right. Hesitate.

- 2. Complete one spin to the left. Hesitate.
- Beginning on the left lead, complete two circles to the left, with the first circle large and fast, and the second circle small and slow. Change leads at the center of the arena.
- Complete two circles to the right, with the first circle large and fast, and the second circle small and slow. Change leads at the center of the arena.
- Begin a large fast circle to the left but do not close this circle. Run up the right side of the arena past the center marker and do a right rollback at least 20 feet (6 meters) from the wall or fence – no hesitation.
- 6. Continue back around the previous circle but do not close this circle. Run up the left side of the arena past the center marker and do a left rollback at least 20 feet (6 meters) from the wall or fence – no hesitation.
- 7. Continue back around previous circle but do not close this circle. Run up the right side of the arena past the center marker and do a sliding stop at least 20 feet (6 meters) from the wall or fence. Back up at least 10 feet (3 meters). Hesitate to demonstrate that you have completed the pattern.

8. Dismount and drop the bridle to the designated judge.